GEARWRENCH FORGE AHEAD

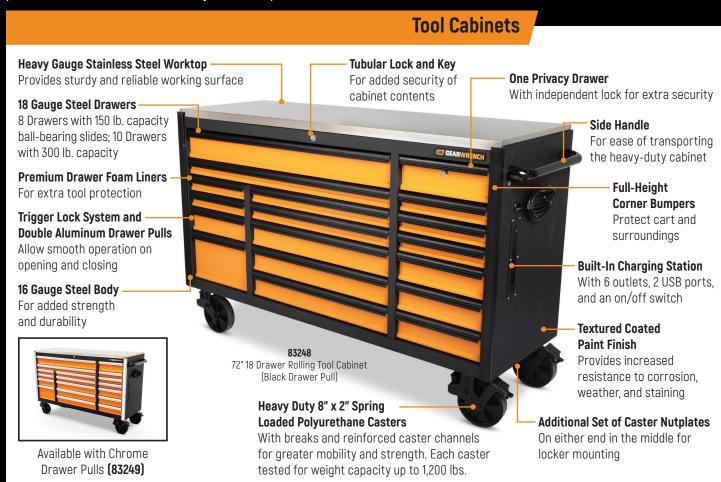








GEARWRENCH GSX Tool Storage products are built for the day-to-day needs of professional users. Designed with durability, access and maximum storage capacity in mind, they provide superior tool storage solutions for the toughest work environments. GSX tool chests, cabinets, and tool carts are designed to optimize even the most advanced user's workspace and include features like a textured coated finish, integrated power strips, heavy-duty industrial casters, and aluminum drawer pulls. When paired with our full line of mechanics hand tools, GEARWRENCH GSX Tool Storage products cover the needs of every level of a professional user.



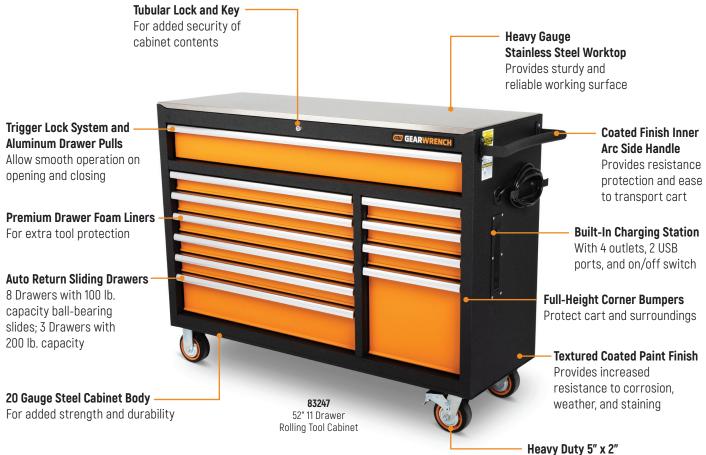
Cat. No.	Description	Overall Width	Overall Depth	Overall Height	Overall Weight	Total Storage Capacity
83248	72" 18 Drawer GSX Series Rolling Tool Cabinet with Stainless Steel Worktop (Black Drawer Pull)	72.625"	24"	47"	751 lbs.	36107.9 in ³
83249	72" 18 Drawer GSX Series Rolling Tool Cabinet with Stainless Steel Worktop (Chrome Drawer Pull)	72.625"	24"	47"	751 lbs.	36107.9 in ³

83248 & 83249 - 72" 18 Drawer Cabinet

Drawer Description	Drawer Width	Drawer Depth	Drawer Height	Drawer Load Weight
Top 1	49.6"	21.4"	5.2"	300 lbs
Top 2	49.6"	21.4"	2.6"	150 lbs
Top Left	15.1"	21.4"	2.6"	150 lbs
Middle Left 1	15.1"	21.4"	2.6"	150 lbs
Middle Left 2	15.1"	21.4"	4.6"	300 lbs
Bottom Left	15.1"	21.4"	9.8"	300 lbs
Top Middle	31.7"	21.4"	2.6"	150 lbs
Middle Middle 1	31.7"	21.4"	2.6"	150 lbs
Middle Middle 2	31.7"	21.4"	4.6"	300 lbs

Drawer Description	Drawer Width	Drawer Depth	Drawer Height	Drawer Load Weight
Middle Middle 3	31.7"	21.4"	4.6"	300 lbs
Bottom Middle	31.7"	21.4"	4.6"	300 lbs
Top Right	15.1"	21.4"	5.2"	300 lbs
Middle Right 1	15.1"	21.4"	2.6"	150 lbs
Middle Right 2	15.1"	21.4"	2.6"	150 lbs
Middle Right 3	15.1"	21.4"	2.6"	150 lbs
Middle Right 4	15.1"	21.4"	4.6"	300 lbs
Middle Right 5	15.1"	21.4"	4.6"	300 lbs
Bottom Right	15.1"	21.4"	4.6"	300 lbs

Tool Cabinets



Heavy Duty 5" x 2" Polyurethane Casters

2 stationary and 2 swivel, providing easy mobility. Each caster weight rated at 450 lbs.

Cat. No.	Description	Overall Width	Overall Depth	Overall Height	Overall Weight	Total Storage Capacity
83247	52" 11 Drawer GSX Series Rolling Tool Cabinet with Stainless Steel Worktop	52"	18"	36"	326 lbs.	17367.0 in ³

83247 - 52" 11 Drawer Cabinet

Drawer Description	Drawer Width	Drawer Depth	Drawer Height	Drawer Load Weight
Тор	47.6"	15"	4.8"	200 lbs
Top Left	31.6"	15"	2.9"	100 lbs
Middle Left 1	31.6"	15"	2.9"	100 lbs
Middle Left 2	31.6"	15"	2.9"	100 lbs
Middle Left 3	31.6"	15"	2.9"	100 lbs
Middle Left 4	31.6"	15"	2.9"	100 lbs
Bottom Left	31.6"	15"	6"	200 lbs
Top Right	13.6"	15"	2.9"	100 lbs
Middle Right 1	13.6"	15"	2.9"	100 lbs
Middle Right 2	13.6"	15"	2.9"	100 lbs
Bottom Right	13.6"	15"	12"	200 lbs



Tool Cabinets



Cat. No.	Description	Overall Width	Overall Depth	Overall Height	Overall Weight	Total Storage Capacity
83245	41" 11 Drawer Tool Cabinet	41.1"	18.2"	41.4"	208.3 lbs	13636.33 in ³
83243	36" 6 Drawer Tool Cabinet	36.2"	18.2"	38.6"	158.8 lbs	13057.24 in ³
83241	26" 5 Drawer Tool Cabinet	26.7"	18.2"	37.2"	118.4 lbs	8586 in ³

83245 - 41" 11 Drawer Cabinet

Drawer Description	Drawer Width	Drawer Depth	Drawer Height	Drawer Load Weight
Тор	36.8"	15"	4.8"	100 lbs
Top Left	20.7"	15"	3"	100 lbs
Middle Left 1	20.7"	15"	3"	100 lbs
Middle Left 2	20.7"	15"	3"	100 lbs
Middle Left 3	20.7"	15"	6.1"	100 lbs
Bottom Left	20.7"	15"	9.2"	200 lbs
Top Right	13.7"	15"	3"	100 lbs
Middle Right 1	13.7"	15"	3"	100 lbs
Middle Right 2	13.7"	15"	3"	100 lbs
Middle Right 3	13.7"	15"	6.1"	100 lbs
Bottom Right	13.7"	15"	9.2"	200 lbs

83243 - 36" 6 Drawer Cabinet

Drawer Description	Drawer Width	Drawer Depth	Drawer Height	Drawer Load Weight
Top Left	31.9"	15"	3"	100 lbs
Middle 1	31.9"	15"	3"	100 lbs
Middle 2	31.9"	15"	3"	100 lbs
Middle 3	31.9"	15"	3"	100 lbs
Middle 4	31.9"	15"	6.1"	200 lbs
Bottom	31.9"	15"	9.2"	200 lbs

83241 - 26" 5 Drawer Cabinet

Drawer Description	Drawer Width	Drawer Depth	Drawer Height	Drawer Load Weight
Тор	23.1"	15"	2.5"	100 lbs
Middle 1	23.1"	15"	3.3"	100 lbs
Middle 2	23.1"	15"	3.3"	100 lbs
Middle 3	23.1"	15"	6.1"	100 lbs
Bottom	23.1"	15"	9.7"	100 lbs

Tool Chests







83242 36" Chest



83240 26" Chest

Cat. No.	Description	Overall Width	Overall Depth	Overall Height	Overall Weight	Total Storage Capacity	Till Width	Till Depth	Till Height	Power Strip
83244	41" 5 Drawer Tool Chest	40.6"	17.8"	23"	127.2 lbs	11376.3 in ³	38"	17.7"	10.4"	Yes
83242	36" 5 Drawer Tool Chest	35.7"	17.8"	23"	115.8 lbs	10067.1 in ³	33.2"	17.7"	10.4"	Yes
83240	26" 4 Drawer Tool Chest	26"	16"	20.7"	81 lbs	5117 in ³	23.9"	16.6"	3.7"	No

83244 - 41" 5 Drawer Chest

Drawer Description	Drawer Width	Drawer Depth	Drawer Height	Drawer Load Weight
Top Left	20.7"	15"	3"	100 lbs
Middle Left	20.7"	15"	3"	100 lbs
Top Right	13.7"	15"	3"	100 lbs
Middle Right	12.7"	15"	3"	100 lbs
Bottom	36.8"	15"	6.1"	100 lbs

83242 - 36" 5 Drawer Chest

Drawer Description	Drawer Width	Drawer Depth	Drawer Height	Drawer Load Weight
Top Left	14.7"	15"	3"	100 lbs
Middle Left	14.7"	15"	3"	100 lbs
Bottom Left	14.7"	15"	3"	100 lbs
Top Right	14.7"	15"	3"	100 lbs
Bottom Right	14.7"	15"	6.1"	200 lbs

83240 - 26" 4 Drawer Chest

Drawer Description	Drawer Width	Drawer Depth	Drawer Height	Drawer Load Weight
Тор	22.8"	13.8"	2"	100 lbs
Middle 1	22.8"	14.1"	3.3"	100 lbs
Middle 2	22.8"	14.1"	3.8"	100 lbs
Bottom	22.8"	14.1"	3.8"	100 lbs



Tool Chest & Cabinet Combinations



Tool Chest & Cabinet Combinations



41" Chest and Cabinet Combination

	26" Chest and	36" Chest and	41" Chest and
	Cabinet Combination	Cabinet Combination	Cabinet Combination
Tool Chest	83240	83242	83244
	26" 4 Drawer Tool Chest	36" 5 Drawer Tool Chest	41" 5 Drawer Tool Chest
Tool Cabinet	83241	83243	83245
	26" 5 Drawer Tool Cabinet	36" 6 Drawer Tool Cabinet	41" 11 Drawer Tool Cabinet
Total Storage Capacity	13703 in ³	23124.34 in ³	25012.63 in ³

Tool Carts



Cat. No.	Description	Overall Width	Overall Depth	Overall Height	Overall Weight	Total Storage Capacity
83169	Mobile Work Station	42.5"	25.4"	41"	317 lbs	18895 in ³
Drav	wer Description	Drawer Width	Drawer Depth	Drawer I	leight	Drawer Load Weight
	Тор	36.8"	15"	4.8	1	100 lbs
	Top Left	20.7"	15"	3"		100 lbs
1	Middle Left 1	20.7"	15"	3"		100 lbs
1	Middle Left 2	20.7"	15"	3"		100 lbs
1	Middle Left 3	20.7"	15"	6.1	r	100 lbs
	Bottom Left	20.7"	15"	9.2	ı	200 lbs
	Top Right	13.7"	15"	3"		100 lbs
N	/liddle Right 1	13.7"	15"	3"		100 lbs
N	/liddle Right 2	13.7"	15"	3"		100 lbs
N	/liddle Right 3	13.7"	15"	6.1	1	100 lbs
E	Bottom Right	13.7"	15"	9.2	r	200 lbs

Tool Carts

Gas Charged Lift Support Struts

Supports easy lid opening and closing

Power Strip Mounted Inside Lid -

With 4 outlets, 2 USB ports, and on/off switch

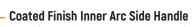
Bult-In Side Screwdriver Storage

For easy access to screwdriver handle items





Tubular Barrel Lock and Key



Provides resistance protection and ease to move cart

Aluminum Drawer Pulls

Supports easier drawer opening

Textured Coated Paint Finish

Offers increased resistance to corrosion, weather, and staining



Heavy Duty Industrial Polyurethane Casters 2 Fixed and 2 swivel, providing easy mobility.

Each caster weight rated at 450 lbs.

Cat. No.	Description	Overall Width	Overall Depth	Overall Height	Overall Weight	Total Storage Capacity
83246	35" 7 Drawer Tool Cart with Lift Top	35"	20"	39"	213 lbs	16244.6 in ³

Drawer Description	Drawer Width	Drawer Depth	Drawer Height	Drawer Load Weight
Тор	30"	18"	2.9"	100 lbs
Middle 1	30"	18"	2.9"	100 lbs
Middle 2	30"	18"	2.9"	100 lbs
Middle 3	30"	18"	2.9"	100 lbs
Middle 4	30"	18"	2.9"	100 lbs
Middle 5	30"	18"	2.9"	100 lbs
Bottom	30"	18"	6.1"	200 lbs



Tool Carts



Cat. No.	Description	Overall Width	Overall Depth	Overall Height	Overall Weight	Total Storage Capacity
83168	33" 4 Drawer Tool Cart	33"	21.1"	41.7"	153.3 lbs	650 lbs
Dray	wer Description	Drawer Width	Drawer Depth	Drawer H	leight	Drawer Load Weight
21	Till	31.7"	18.5"	4.9		100 lbs
	Top Left	13.2"	17.4"	2.7'	1	100 lbs
	Top Right	13.2"	17.4"	2.7'	r	100 lbs
	Middle 1	27.5"	17.4"	2.7'	1	100 lbs
В	ottom Drawer	27.5"	17.4"	6.7'	ı	100 lbs
	Bottom Tray	32.1"	20.2"	3.2		100 lbs

Tool Carts



Description	Overall Width	Overall Depth	Overall Height	Overall Weight	Total Storage Capacity
32" 2 Drawer Tool Cart	32.5"	20.5"	41"	110.5 lbs	450 lbs
war Nescription	Drawer Width	Drawer Denth	Drawer I	leight	Drawer Load Weight
Till	31.7"	18.5"	4.9'		100 lbs
Top Drawer	27.5"	17.4"	2.7'		100 lbs
ottom Drawer	27.5"	17.4"	2.7'		100 lbs
Bottom Tray	32.1"	20.2"	3.2'		100 lbs
	32" 2 Drawer Tool Cart ver Description Till Top Drawer ottom Drawer	32" 2 Drawer Tool Cart 32.5" ver Description Drawer Width Till 31.7" Top Drawer 27.5" ottom Drawer 27.5"	32" 2 Drawer Tool Cart 32.5" 20.5" ver Description Drawer Width Drawer Depth Till 31.7" 18.5" Top Drawer 27.5" 17.4" ottom Drawer 27.5" 17.4"	32" 2 Drawer Tool Cart 32.5" 20.5" 41" ver Description Drawer Width Drawer Depth Drawer H Till 31.7" 18.5" 4.9" Top Drawer 27.5" 17.4" 2.7" ottom Drawer 27.5" 17.4" 2.7"	32" 2 Drawer Tool Cart 32.5" 20.5" 41" 110.5 lbs ver Description Drawer Width Drawer Depth Drawer Height Till 31.7" 18.5" 4.9" Top Drawer 27.5" 17.4" 2.7" ottom Drawer 27.5" 17.4" 2.7"

Warranty Information





Cat. No.	Description	Warranty
83249	72" 18 Drawer Tool Cabinet With Chrome Drawer Pulls	3 Years Limited Warranty
83248	72" 18 Drawer Tool Cabinet With Black Drawer Pulls	3 Years Limited Warranty
83247	52" 11 Drawer Tool Cabinet	3 Years Limited Warranty
83245	41" 11 Drawer Tool Cabinet	3 Yeaars Limited Warranty
022/12	26" 6 Drawer Tool Cabinet	3 Years

Limited Warranty

36" 6 Drawer Tool Cabinet

Cat. No.	Description	Warranty
83241	26" 5 Drawer Tool Cabinet	3 Years Limited Warranty
83244	41" 5 Drawer Tool Chest	3 Years Limited Warranty
83242	36" 5 Drawer Tool Chest	3 Years Limited Warranty
83240	26" 4 Drawer Tool Chest	3 Years Limited Warranty
83169	Mobile Work Station	5 Years Limited Warranty

Cat. No.	Description	Warranty
83246	35" 7 Drawer Tool Cart With Lift Top	3 Years Limited Warranty
83168	33" 4 Drawer Tool Cart	5 Years Limited Warranty
83167	32" 2 Drawer Tool Cart	5 Years Limited Warranty





83243